Global Flow Systems of IDMC at your doorstep.



Skid for CIP system



Solutions Unlimited!

Corporate Office: Plot No. 124-128, GIDC Estate, Vithal Udyognagar 388 121, Distt. Anand, Gujarat, India, Ph: +91-2692-236375, 225399 Fax: +91-2692-236164, 234397 E-mail: idmc@idmc.coop Website: www.idmc.coop

Regional Offices: Anand Ph: +91-2692-225167, M: 09904201594, Bengaluru Ph: +91-80-25711984, M: 09844030830, Chennai Ph: +91-44-28140720, M: 09841025483, Hyderabad Ph: +91-40-23543831, M: 09849543831, Jaipur M: 09828390555, Kolkata Ph: +91-33-55290898, M: 09051093893, Mumbai Ph: +91-22-26856256, M: 09892230187, New Delhi Ph: +91-11-26103810, M: 09810443623, Patna M: 09934360635

Providing customised solutions for

• DAIRY • PHARMA • BEVERAGES • BREWERY • THERMAL MANAGEMENT SYSTEM • PACKAGING



www.idmc.coop





IDMC: Serving the industry since 1979

Set up in the year 1979 and incorporated as a separate company in 1992, IDMC today is one of the largest project engineering and equipment manufacturing companies in the dairy, beverages, pharmaceutical, healthcare, brewery, food processing, confectionary and industrial refrigeration sectors. The company provides comprehensive process and project solutions under one roof with in-house equipment manufacturing and process automation facilities, which is best in class.

Fabrication shop

Excellent fabrication facility spread over clean and large space of over 96,000 sq. ft. and skilled manpower has made IDMC a leading manufacturer of tankages, process vessels, plate heat exchangers and specialized key process equipment for dairy, pharmaceutical, beverage, brewery and food sectors. Automatic polishing facility together with water jet cutting and disc spinning facility provides a cutting edge in job quality with uniform surface finish up to 400 grit on vessels up to 4.8 m diameter.

Machine shop

Equipped with several CNC machining centres, the machine shop caters to the machining requirement of other fabrication shops and manufactures a complete range of sanitary fittings, unions, tri-clover clamp, tees, butterfly, plug and pneumatic valves, turbo blenders, pumps, ice cream freezers, homogenizers and cup filling machines. A good proportion of the total production is exported to highly quality conscious customers in Europe.

Project engineering and execution

Skilled technicians are engaged under the supervision of highly experienced engineers for mechanical, electrical, process and piping installation including automation. Advanced tools such as orbital welding machines are employed to achieve

perfect welds conforming to the latest international standards. IDMC has to its credit several state-of-the-art very high capacity automated fully computer-controlled installations in India.

Process engineering and automation

IDMC provides complete customised software solutions with latest instrumentation and hardware. The SCADA systems adopted by IDMC allow real time MIS both for process and utilities, facilitating an effective monitoring of plant operations. A dedicated and highly skilled team of process and automation engineers provides support to the requirement of customers in the dairy and allied sectors.

Packaging film division

With recently added second module of state-of-the-art blown film plant and ten-colour CI Flexo-printing machine, IDMC has emerged as one of the largest players in this sector in India. The plant is capable of manufacturing three-layer blown film with minimum thickness tolerance for use in various industries such as dairy, food & beverages, bakery, confectionery, cosmetic, edible oils, cereals, personal care products and pharmaceuticals. The plant is equipped with the latest technology machines to produce a wide range of pouches (like side gussets, bottom gussets, wicket bags, stand-up, zipper, 4-panel synchronised pouches, etc.) with surface printed films and laminates.



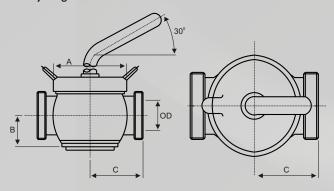




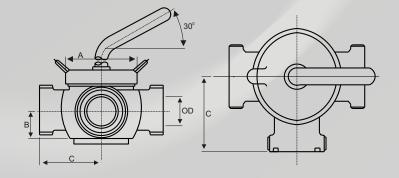
Plug Valves



2 Way Plug Valves



3 Way Plug Valve



Stainless Steel Plug Valves are used in the dairy, food and chemical industries and other installations where the application demands a sanitary grade compliant valve for on/off or flow divert operations while maintaining the pressure drop to a negligible level.

Design Characteristics

Technical Data

- Sizes available: 1"to 4"
- Thrust washer : Teflon
- Working pressure range: 0-5 bar • Test pressure : 6 bar

Sr. No.	OD mm	A mm	B mm	C mm
1	25.4	57	25.5	55
2	38.1	77	38.5	70
3	50.8	108	48.3	82
4	63.5	140	53.5	105
5	76.2	170	63	110



IDMC Plug Valves comprise a valve body, a plug, a cover (wing nut) and seals. These valves are available with union end connections to make replacement and maintenance easier.

• Two-way on/off valve and three-wpy flow divert valve.

• Contact parts available in AISI 304 and AISI 316.

• Valve sealing gaskets available in certified Food Grade NBR/EPDM. Chemical & temperature compatibility will depend on the choice of the seal material.

• End connections : SMS standards with weldable/expandable unions or male threads.

Flange end connections can be provided, if required.

• Surface finish : Up to 180 grit on all contact parts. Electro polishing available on request.

Butterfly Valves



IDMC Butterfly Valves are used for isolation and control in sanitary pipeline in dairy, food, beverage, brewery and pharmaceutical installations and can be operated manually or pneumatically.

Design Characteristics

Butterfly Valves are designed for smooth passage of the product with minimum pressure drop. The valve body and disc are made of stainless steel 316/316L forgings (1.4435) to ensure a nonporous valve body with low delta ferrite content. The valve has a special profiled gasket that is well housed in the body groove and conforms to FDA regulation 21CFR177.2600.

The Butterfly Valves are offered in a standard two-piece design and need little maintenance since the disc gasket in the only wear part in the valve. Optionally, Butterfly Valves can be supplied in a four piece "Sandwich" design meant for installation in fixed, hard-to-reach pipelines or other installations where the removal of the valves in not feasible. The sandwich valves can be easily removed from the pipeline for seal inspection and replacement by simply removing the flanges bolts.

Operation

Butterfly Valves can be supplied with a handle for manual operation or with a pneumatic actuator. The ergonomically designed valves handle mechanically locks in its open, close and two intermediate positions to regulate the flow.

The modular design of the valve enables fitting a common actuator on all sizes for operating the valve from a remote location by PLC or DCS stations. The actuator can be equipped with IDMC control heads for standard 24V DC operation or ASi field-bus actuation.

DIN 11851.

Salient Features

Modular design Suitable for CIP cleaning Designed for direct welding to sanitary piping Minimum pressure drop across the valve Surface finish Ra<0.8µm. Electro polishing on request.

Technical Data


Maximum air pressu Sr. No. OD n 25.4 2 38.1 50.8 3 63.5 4 5 76.2 101.6

6

The valves are available in sizes from 1" to 4" diameter and are suitable for ASTM A270 OD or

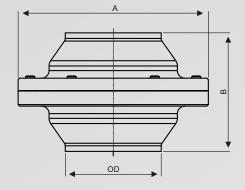
Size:	1" to 4" suitable for ASTM A270 OD or DN 25-100
Product wetted parts:	AISI 316/316L (1.4435)
Standard seal material:	EPDM (Option of NBR, Silicon or VITON)
Seal material conformance:	FDA 21CFR 177.2600
Maximum line pressure:	10 bar (1 MPa)
Minimum air pressure for actuator:	
Maximum air pressure for actuator:	10 bar (1 Mpa)

nm	A1 mm	A2 mm	B mm	B1 mm	B2 mm	B3 mm
ł	70	82	52.5	77	256.5	398.5
I	70	82	55.5	80	259.5	401.5
3	70	82	66.5	91	270.5	412.5
5	80	92	70	94.5	273	415
-	80	96	76.5	101	280.5	422.5
5	90	104	92.5	117	296.5	438.5



Non-Return Valves





Non-Return Valves prevent back flow of the product in pressure piping systems and are used extensively in dairy, brewery, beverage, pharmaceutical, chemical, food and other similar sanitary applications.

Design Characteristics

IDMC Non-Return Valves are manufactured of stainless steel 316/316L forgings (1.4435) to ensure maximum strength and pressure withstanding ability making the valve suitable for use even in high-pressure sanitary applications. The valves have spring loaded seat with a large spherical body designed around the seat which minimizes the pressure drop across the valve.

The valves body comprises two rugged flanges having self aligning male and female bodies that prevent over-tightening of the body gasket. The body gasket and groove are of sanitary construction designed as per DIN 11864-2 to meet high hygienic requirement.

Operation

The valve opens a soon as differential pressure across the valve plug overcomes the spring force and pressure across the seat. The seats have dovetail grooves that are fitted with standard EPDM O-ring or profile gaskets and kept in position using a guide disc.

Salient Features

- Suitable for CIP cleaning.
- - Low pick up pressure of 0.03 bar.

Technical Data

Size: Valve body: Standard seal mater Maximum line press

Sr. No.	OD mm	A mm	B mm
1	25.4	78	58.5
2	38.1	92	68.5
3	50.8	106	68.5
4	63.5	126	78.5
5	76.2	147	78.5

• Can be mounted in both horizontal and vertical positions.

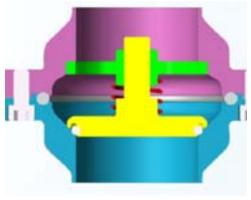
• Designed for direct welding to sanitary piping.

• Minimum pressure drop across the valve.

• Full opening at 0.1 bar differential pressure.

• Surface finish Ra<0.8µm. Electro polishing on request.

	1" to 3" ASTM A270/ DN 25-80 AISI 316/316L (1.4435)
	AISI 510/ 510L (1.4455)
erial:	EPDM (Option of NBR, Silicon or VITON)
ssure:	10 bar



Spring loaded with seat arrangement

Pneumatic Seat Valves



IDMC manufactures Pneumatic Seat Valves for sanitary piping systems. The valves are controlled by PLC or by SCADA stations and are extensively used in dairy, brewery, beverages, pharmaceutical, cosmetic, food and mineral water applications.



- Manufactured in various configuration and combination to suit varied piping installation
- DIN 11864-2 for better hygienic design
- Seat gasket conforms to FDA regulation 21CFR177.2600 • Valve stem with FPM energized PTFE gasket ensures long seat life
- Application for On/Off and flow diversion
- Modular design

• Suitable for CIP cleaning

Maintenance Convenience

The valve is modular in design and can be fitted with interchangeable actuators for handling different product pressures, i.e. for higher product pressure application a larger actuator can be used rather than the standard one.

Advanced Controls

The actuator can be equipped with IDMC control head. The head is modular in design that can be accommodate either a standard 24 VDC control unit or ASi field bus control unit. The control head houses 5/2 solenoid valve with air flow regulators. The head is also equipped with two proximity sensors for positive feedback of valve opening and closing.

Technical Data

Size: Product wetted par Standard seat mater Seat material confor Maximum line pressu Minimum air pressu Maximum air pressu

Sr. No.	OD mm	A mm	B mm	C mm	D mm
1	25.4	60	70	388	102
2	38.1	70	92	396	102
3	50.8	72	92	397	102
4	63.5	90	108	406	102
5	76.2	100	127	475	133
6	101.6	126	162	491	133

Technology Features

- Spherical shape of body with smooth passage results into minimum pressure drop • Fully drainable and no hold of liquid pool
- Machined from AISI 316/316L stainless steel round bar (1.4404)
- The flanged valve body have thick wall and is rugged in design to minimize stresses
- Special profile gasket housed in the body groove in line with recommendation of

• Surface finish ra<0.8µm. Electro polishing on request

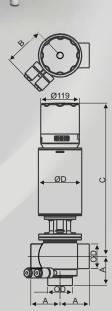
	1" to 4" ASTM A270/DN 25-100
rts:	AISI 316/316 L (1.4404)
rial:	VITON (Option of NBR, Silicon or EPDM)
rmance:	FDA 21 CFR 177.2600
sure:	10 bar (1 Mpa)
ire for actuator:	5 bar (0.5 Mpa)
ure for actuator:	10 bar (1 Mpa)



Spherical shaped, pocket and crevice free housing

Safe Flow Valves





IDMC manufactures Pneumatic Safe Flow Valves for sanitary piping systems. Safe Flow Valve is a combination of one single seat double seal valve and two CIP valves. Safe Flow Valves are controlled by PLC or by SCADA stations and are extensively used in dairy, brewery, beverages, pharmaceutical, cosmetic, food and mineral water applications.

Technology Features

- The flanged valve body have thick wall and is rugged in design to minimize stresses
- Manufactured in various configuration and combination to suit varied piping installation
- Special profile gasket housed in the body groove in line with recommendation of DIN 11864-2 for better hygienic design

- CIP Valves are provided for inline CIP of seat gaskets and leakage detection
- Modular design
- Suitable for CIP cleaning

Maintenance Convenience

The valve is modular in design and can be fitted with interchangeable actuators for handling different product pressures, i.e. for higher product pressure application a larger actuator can be used rather than the standard one.

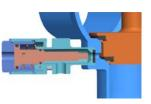
Advanced Controls

The actuator can be equipped with IDMC control head. The head is modular in design that can be accommodate either a standard 24 VDC control unit or ASi field bus control unit. The control head houses 5/2 solenoid valve with air flow regulators. The head is also equipped with two proximity sensors for positive feedback of valve opening and closing.

Technical Data

Size: Product wetted part Standard seat mater Seat material confor Maximum line pressu Minimum air pressui Maximum air pressu

Sr. No.	OD mm	A mm	B mm	C mm	D mm
1	50.8	72	109	394	102
2	63.5	90	108	406	102
3	76.2	100	127	475	133
4	101.6	126	162	491	133



- Spherical shape of body with smooth passage results into minimum pressure drop • Fully drainable and no hold of liquid pool
- Machined from AISI 316/316L stainless steel round bar (1.4404)
- Seat gasket conforms to FDA regulation 21CFR177.2600, 3A and USP standards
- Valve stem with FPM energized PTFE gasket ensures long seat life

• Surface finish ra<0.8µm. Electro polishing on request

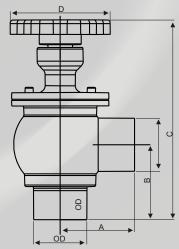
ts: rial: rmance:	2" to 4" ASTM A270/DN 51-100 AISI 316/316 L (1.4404) VITON FDA 21CFR 177.2600
sure: Ire for actuator: ure for actuator:	10 bar (1 Mpa) 5 bar (0.5 Mpa) 10 bar (1 Mpa)





Flow Regulating Valves





IDMC manufactures Flow Regulating Valves for sanitary piping systems. The valves are manually operated and are extensively used in dairy, brewery, beverages, pharmaceutical, cosmetic, food and mineral water applications.

Technology Features

- Special profile gasket housed in the body groove in line with recommendation of DIN 11864-2 for better hygienic design
- Seat gasket conforms to FDA regulation 21CFR177.2600
- Valve stem with FPM energized PTFE gasket ensures long seat life
- Suitable for CIP cleaning

Working Principle

The valve is used to manually regulate the flow of fluid through pipe lines. Flow regulation is achieved by manually adjusting the flow area of valve port. The valve when fully closed completely shuts off the fluid flow. The valve opening is indicated by the axial displacement of the plug stem.

Technical Data

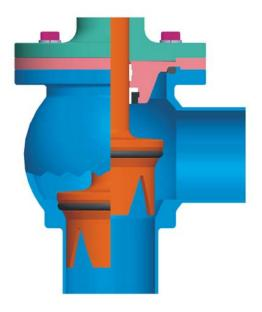
Size: Product wetted part

Standard seat mater Seat material confor Maximum line pressu

S	r. No.	OD mm	A mm	B mm	C mm	D mm
	1	38.1	70	70	217	120
	2	50.8	70	74	215	120
	3	63.5	89	89	239	120

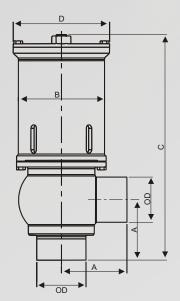
- Spherical shape of body with smooth passage results into minimum pressure drop • Fully drainable and no hold of liquid pool
- Machined from AISI 316/316L stainless steel round bar (1.4404)
- The flanged valve body have thick wall and is rugged in design to minimize stresses
- Surface finish ra<0.8 μm . Electro polishing on request

	1.5" to 2.5" ASTM A270/DN 38-63
ts:	AISI 316/316 L (1.4404)
rial:	VITON (Option of NBR, Silicon or EPDM)
rmance:	FDA 21CFR177.2600
sure:	10 bar (1 Mpa)



Modulating Valves





Modulating Valves are designed to use for automatic control of flow, pressure, process fluid temperature, and fluid level in balance tanks, etc. in sanitary applications.

Design Characteristics

Working Principle

The valve controls process parameters like flow, pressure, temperature and tank levels by changing the valve opening area. The process parameters are monitored with measuring instruments like flow meter, pressure transmitter, temperature transmitter, level transmitter, etc. The signals from measuring instruments are transmitted to a PID system that sends signal to i/p converter to control pneumatic pressure in the actuator. The valve is provided with pneumatic actuator having a rolling diaphragm. Valve opening is controlled by applying counter pneumatic pressure in the diaphragm against fluid pressure in the valve.

The valve is available in normally closed configuration. That needs a minimum of 0.5 bar pressure. The i/p converter can be configured for the fluid pressure at the inlet of the valve.

Salient Features

Spherical shape of body with smooth passage for the fluid flow. Fully drainable design. Special profile gasket housed in the body groove in line with recommendation of DIN 11864-2 for better hygienic design. Seat gasket conforms to FDA regulation 21CFR177.2600. Valve stem with FPM energized PTFE gasket ensures long seat life. Surface finish ra<0.8 µm. Electro polishing on request. Sanitary design and suitable for CIP cleaning.

Technical Data

Product wetted parts: Standard seat material: Seat material conformance: Minimum air pressure for actuator: Maximum product inlet pressure:

Sr.No OD r 63.5

 (\mathbf{PT}) FLUID IN

• Machined from AISI 316/316L stainless steel round bar (1.4404).

• The flanged valve body has thick wall and is rugged in design to minimize stresses.

• Manufactured in angular configuration for bottom fluid inlet

• Precision molded profile gasket of valve plug ensures positive sealing & alignment under severe operating conditions.

• The valve has a sanitary & flexible design allowing it to be used in a wide range of process parameter control applications.

• It has few and simple moveable parts which results in a very reliable valve.

• Rugged and long-lasting plug stem bushings eliminate metal-to-metal contact.

• Rubber diaphragm used in pneumatic actuator having low friction characteristics results in a smooth modulating action.

AISI 316/316 L (1.4404) VITON (Option of NBR, Silicon or EPDM) FDA 21CFR177.2600 4 bar (0.4 Mpa) 3 bar (higher pressure on request)

m	A mm	B mm	C mm	D mm	
;	85	112	317	125	

